Accessing and Downloading PowerPoint Lessons

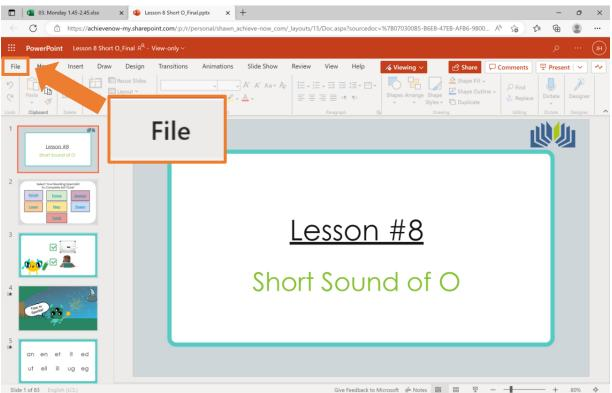
To present your lesson to your student you <u>must first download it</u>. This means more than clicking on the lesson link and hitting present. There are several steps before you get to a place where you can present. Those steps are explained below.

If you are using Google Slides, this does not apply. Google Slides users can click the lesson link and go immediately to presenting.

1. Go to the Coach Hub, then click on your lesson link.

Monday		1:50-2:50				Teacher: Taylor P	
Block 3F: Azizah					Exit Ticket	https://tinyurl.com/ya38wbkd	
Meeting ID/Link:		810 8258 2197		https://us02web.zoom.us/i/81082582197?pwd=WXN3dzBQOUorUDJzb1U0WC8zNid			
Coach	Student	Lesson Number	Date	Notes		Lesson Link	
Tina J	Kendall	12	9/20/21	Start at Beginning	https://achievenow-my.sharepo	hint.com/:p:/g/personal/shawn_achieve	_
Bertram S	Natalya	17	9/20/21	None	https://achievenow-my.sharepo	pint.com/:p:/g/personal/shawn_achieve-now_co	
Yolanda W	Ja'mir	11	9/20/21	Begin Skills Review!	https://achievenow-my.sharepo	pint.com/:p:/g/personal/shawn_achieve-now_co	
Mike S	Isaiah	7	9/20/21	None	https://achievenow-my.sharepo	pint.com/:p:/g/personal/shawn_achieve-now_co	

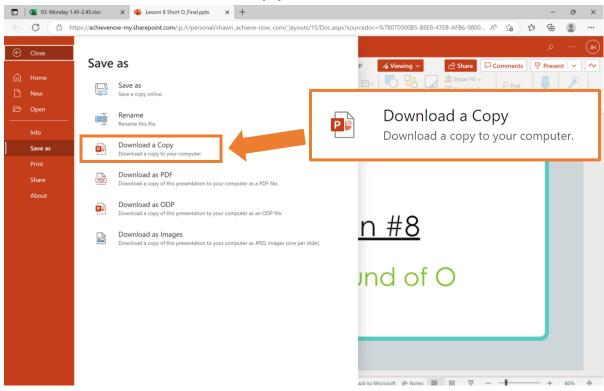
2. Click "File."



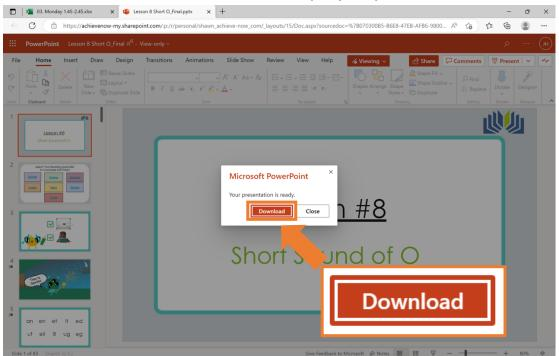
3. Click "Save as."

	03. Monday 1	.45-2.45.xlsx 🗙 😢 Lesson	a 8 Short O_Final.pptx × +		- 0	\times
\leftarrow	C 🕆	ttps://achievenow-my.sharepoint	t.com/:p:/r/personal/shawn_achieve-now_com/_layouts/15/Doc.asp	xx?sourcedoc=%7B070300B5-B6E8-47EB-AFB6-9800 A ເo	۵	
¢	Close	Home	New documents are saved to: 🔷 OneDrive for Business	P ∕a Viewing ∨ I Share □ Comments 및	Present ∨	ЛН
ഹ	Home	New	ivew documents are saved to: Sineprive for business	E V C C A Shape Fill V O Find		
D	New			Shape Outline 🗸	ictate Designer	
Þ	Open				lictate Designer	^
	Info	+	´ Madison	L.		
L	Save as	New	Madison Atlas			
	Print					
	Share	The second se				
	About	Achie A Shawn Kairsc	Save as	. #0		
		D1. Establ	Save as	<u>n #8</u>		
			apport throughout the lesson.pptx s OneDrive - Achieve Now » Documents 15 «. RS and Coach Resourc			
			edirect (tips for 4 types of students).pptx s OneDrive - Achieve Now » Documents 15 «. RS and Coach Resourc	ind of O		
			RISING READERS Coach Training.pptx s OneDrive - Achieve Now » Division 5 Site Management 02 «. Guida			
			RETURNING Coach Training.pptx s OneDrive - Achieve Now » Division 5 Site Management 02 «. Guida		J	
		01. General se Shawn Kairschner	e tup.pptx s OneDrive - Achieve Now » Documents 15 «. RS and Coach Resourc			
		Achieve Now	NEW Coach Training.pptx	ack to Microsoft 🚖 Notes 🔟 맘 모 — —	+ 80%	¢

4. Click "Download a Copy."

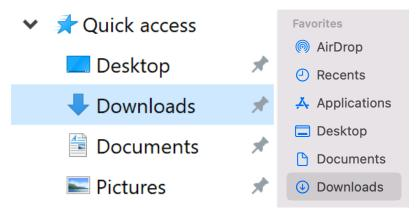


5. Click the red "Download" pop-up.



6. Find your computer's "Downloads" folder.

This may look a little different depending on what type of computer you have.



Notes:

- This process may look a little different depending on the type of computer you have, but the general process should be the same.
- Give yourself plenty of time to try and make mistakes. It will get easier with practice!
- Remember to use growth mindset language with yourself as you learn and to ask for help when you need it.